



Simx Lighting prides itself on selecting only top quality products with reliable components and workmanship. Unique and often ground breaking features with real user benefits are high priorities in our selection process.

A key part of our process is in working directly with carefully selected manufacturers to design product that best suit New Zealand conditions. Whether that is by improving raw material selection, functionality, or changes to facilitate easier installation, we ready our products and look for ongoing improvements to ensure your experience with Simx Lighting is a positive one.

To this end, we have taken New Zealand's unique geography as inspiration for architectural design themes using our natural landscapes and colour tones as the basis for a set of new products which complement each other as well as modern New Zealand home design.

ESYLUX•

Esylux a German-based innovator and manufacturer of intelligent automation and lighting solutions - a welcome addition to the Simx Ltd product offering.

In light of the often complex requirements, close attention is given to the simple operation of our product solutions. Together with ensuring the highest standards in quality, design, convenience and service are met, Esylux products are always delivering new, surprisingly easy solutions for the perfect synergy between automation and lighting in any space.

WALL LIGHTS LIGHTING PEOPLE AND SPACES



TEKAPO PUKAKI



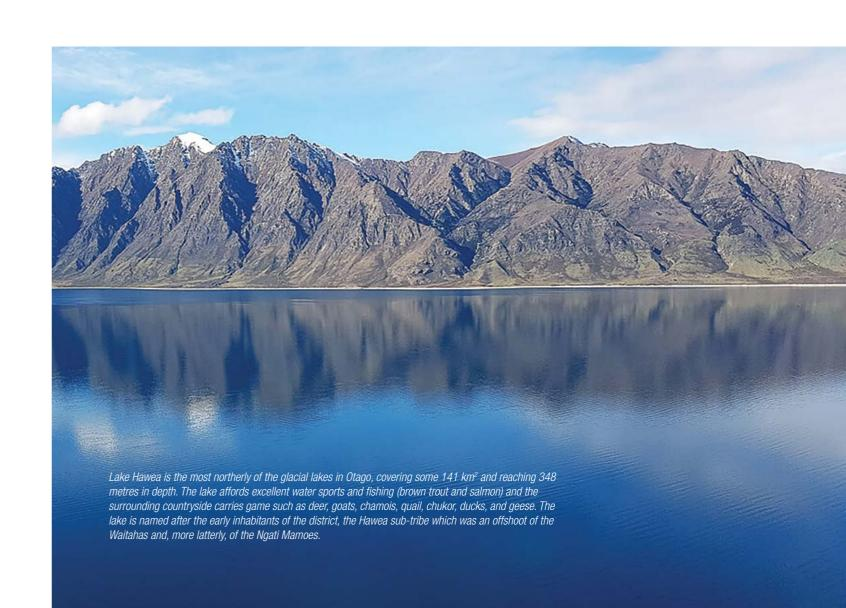



HAWEA WAKATIPU WANAKA











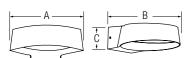


TEKAPO

- Zero uplight for clearer night skies
 Suitable for both commercial and residential use
 Warm white output for reduced sky glow
- Powder-coated cast alloy, UV-stabilised polycarbonate

12W

Product Code	Black		LHT1113
	White		LHT1114
LED Colour			3000K
Luminous Flux			900 lm
IP Rating			IP54
Dimensions	162mm (A)	192mm (B)	60mm (C)

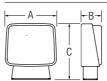




PUKAKI

- Modern design for modern decor
- Compact weather constructionUse over doorways and access areas
- Powder-coated cast alloy, UV-stabilised polycarbonate

Product Code	Anthracite		LHT1111
	White		LHT1112
LED Colour			3000K
Luminous Flux			460 lm
IP Rating			IP65
Dimensions	125mm (A)	50mm (B)	137mm (C)



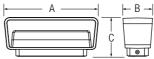
HAWEA

- Extra heavy duty construction
 Up/down light output
 Residential and commercial use
- Powder-coated cast alloy, UV-stabilised polycarbonate

Anthracite		LHT1119
White		LHT1120
		3000K
		170 lm
		IP65
175mm (A)	64 mm (B)	83mm (C)
	White	White

13W

Product Code	Anthracite		LHT1121
	White		LHT1122
LED Colour			3000K
Luminous Flux			600 lm
IP Rating			IP65
Dimensions	248mm (A)	70mm (B)	115mm (C)



WAKATIPU

- Popular European styling
- Angled face for wider coverage
 Patios and pathways in commercial and residential spaces
- Powder-coated cast alloy, UV-stabilised polycarbonate

7W

Product Code	Anthracite		LHT1115	
Flounci Gode	White		LHT1116	
LED Colour			3000K	
Luminous Flux			235 lm	
IP Rating			IP65	
Dimensions	180mm (A)	114mm (B)	65mm (C)	

Product Code	Anthracite		LHT1117
	White		LHT1118
ED Colour			3000K
Luminous Flux			360 lm
P Rating			IP65
Dimensions	250mm (A)	123mm (B)	74mm (C)















UP/DOWN LIGHTS

VERSATILE FACADE LIGHTING











RUAPEHU

TUTOKO

TONGARIRO









WANAKA

- Sleek design creating exceptional styling
- Sieek design creaZero frame lens
- Soft warm white output for patios and balconies
- Powder-coated cast alloy, UV-stabilised polycarbonate

13W

Product Code	Anthracite		LHT1109
	White		LHT1110
LED Colour			3000K
Luminous Flux			690 lm
IP Rating			IP65
Dimensions	270mm (A)	58mm (B)	100mm (C)











RUAPEHU

- Contemporary and robust design
 High quality optics 38°
 Low glare direct output

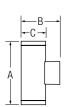
- Powder-coated cast alloy, tempered glass

2 x 6W

Product Code	Anthracite		LHT1131
	Black		LHT1177
LED Colour			3000K
Luminous Flux			950 lm
P Rating			IP65
Dimensions	178mm (A)	94mm (B)	Ø 63mm (C)

2 x 12W

Product Code	Anthracit	te	LHT1133
Product Gode	Black		LHT1197
LED Colour			3000K
Luminous Flux			1550 lm
IP Rating			IP65
Dimensions	280mm (A)	171mm (B)	Ø 108mm (C)





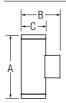
TUTOKO

- Modern design for modern decor

- Durable, water and dustproof
 Excellent patio and entrance lighting
 Powder-coated cast alloy, UV-stabilised polycarbonate

2 x 6W

Product Code	Anthracite		LHT1146
Product Gode	Black		LHT1180
LED Colour			3000K
Luminous Flux			950 lm
IP Rating			IP65
Dimensions	178mm (A)	97mm (B)	Ø 63mm (C)





- Subtle side light effect
 Durable, water and dustproof
 Excellent patio and entrance lighting
 Powder-coated cast alloy, UV-stabilised polycarbonate

2 x 6W

Product Code			LHT1129
LED Colour			3000K
Luminous Flux			490 lm
IP Rating			IP65
Dimensions	175mm (A)	94mm (B)	Ø 63mm (C)





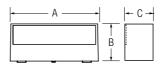
- Subtle sidelight effect
 Durable, water and dustproof
 Warm white light creates a welcoming ambient
 Powder-coated cast alloy, UV-stabilised polycarbonate

2 x 3W

Product Code			LHT1127
LED Colour			3000K
Luminous Flux			340 lm
IP Rating			IP65
Dimensions	142mm (A)	62mm (B)	54mm (C)

2	X	8W	


Product Code			LHT1128
LED Colour			3000K
Luminous Flux			850 lm
IP Rating			IP65
Dimensions	220mm (A)	70mm (B)	57mm (C)











DOWNLIGHTERSVERSATILE FACADE LIGHTING

SimxLighting

TARAWERA



RUAPEHU



TUTOKO



TONGARIRO





TARAWERA

- Low glare direct output
- Robust and compact construction
- Creates beautiful grazing effect on facades
- Powder-coated cast alloy, tempered glass

2 x 3W Product Code

LED Colour Luminous Flux

Dimensions

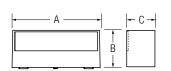
IP Rating			IP65
Dimensions	142mm (A)	62mm (B)	47mm (C)
2 x 8W			
Product Code			LHT1136
LED Colour			3000K
Luminous Flux			1000 lm
IP Rating			ID65

220mm (A) 69mm (B) 45mm (C)

LHT1135

450 lm







RUAPEHU

- Contemporary and robust design
- High quality optics 38°
- Low glare direct output
- Powder-coated cast alloy, tempered glass

Product Code	Anthracite		LHT1132	
Floudet Code	Black		LHT1178	
LED Colour			3000K	
Luminous Flux			500 lm	
IP Rating			IP65	
Dimensions	120mm (A)	94mm (B)	Ø 63mm (C)	

2 x 12W

Product Code	Anthracite	LHT1134
Product Gode	Black	LHT1198
LED Colour		3000K
Luminous Flux		810 lm
IP Rating		IP65
Dimensions	190mm (A) 171mm	n (B) Ø 108mm (C)

TUTOKO

- Subtle side light effect
- Durable, water and dustproof
- Excellent patio and entrance lighting
- Powder-coated cast alloy, UV-stabilised polycarbonate

Product Code	Anthracite		LHT1145
FIOUUCI GOUG	Black		LHT1179
LED Colour			3000K
Luminous Flux			500 lm
IP Rating			IP65
Dimensions	120mm (A)	97mm (B)	63mm (C)

TONGARIRO

- Subtle side light effect
- Durable, water and dustproof
- Excellent patio and entrance lighting
- Powder-coated cast alloy, UV-stabilised polycarbonate

7W

		LHT1130
		3000K
		275 lm
		IP65
120mm (A)	94mm (B)	Ø 63mm (C)
	120mm (A)	120mm (A) 94mm (B)

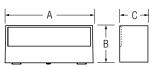


TARAWERA

- Low glare direct output
- Robust and compact construction
- Creates beautiful grazing effect on facades
- Powder-coated cast alloy, tempered glass

12W - ZERO UPLIGHT

Product Code			LHT1137
LED Colour			3000K
Luminous Flux			650 lm
IP Rating			IP65
Dimensions	220mm (A)	72.5mm (B)	32mm (C)





Simx Lighting










LED STEPLIGHTS

NON-INVASIVE PATHWAY AND PATIO LIGHTING







WAITOMO

- Colour change LED to suit location
- High quality construction Powder-coated cast alloy
- Base light, trim and spring set

3W LED STEPLIGHT - ROUND FAN

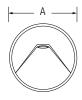
Product Code	Black		LHT1148
Floudet Gode	White		LHT1149
LED Colour Selectable		3000K, 400	0K, 6000K
Luminous Flux (approx)			120 lm
IP Rating			IP44
Dimensions		Ø 79mm (A)	54mm (B)

3W LED STEPLIGHT - SQUARE FAN

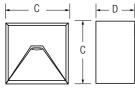
Black		LHT1150
White		LHT1151
	3000K, 400	0K, 6000K
		120 lm
		IP44
	85mm (C)	57mm (D)
		White 3000K, 400

3W LED STEPLIGHT - SQUARE TIER

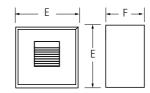
Product Code	Black		LHT1152
Frounci Cone	White		LHT1153
LED Colour Selectable		3000K, 400	0K, 6000K
Luminous Flux (approx)			120 lm
IP Rating			IP44
Dimensions		85mm (E)	57mm (F)











RUAKURI

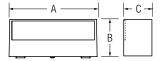
- 0% upward light
- Powder-coated cast alloy
- Flush box for solid walls included

4W LED STEPLIGHT - LINEAR


Product Code			LHT1154
LED Colour		3	3000K, CRI80
Luminous Flux			130 lm
IP Rating			IP65
Dimensions	160mm (A)	66mm (B)	73mm (C)

10W LED STEPLIGHT - LINEAR

Product Code			LHT1155
LED Colour		3	3000K, CRI80
Luminous Flux			380 lm
IP Rating			IP65
Dimensions	280mm (A)	66mm (B)	73mm (C)







LED WASHERS

- Directional navigation and effect lighting
- No remote driver needed
- Both White & Black trims included
- Surface mount solution

1.0W LED WASHER - VERTICAL

Product Code			LHT0252
LED Colour			4000K
Luminous Flux (approx)			50 lm
IP Rating			IP54
Dimensions	230mm (A)	80mm (B)	27mm(C)

1.6W LED WASHER - SQUARE

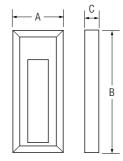
Product Code			LHT0253
LED Colour			4000K
Luminous Flux (approx)			80 lm
IP Rating			IP54
Dimensions	125mm (D)	127mm (E)	27mm(F)

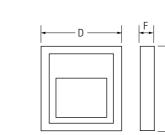
2.0W LED WASHER - ROUND

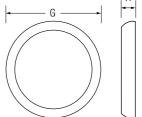
Product Code		LHT0254
LED Colour		4000K
Luminous Flux (approx)		100 lm
IP Rating		IP54
Dimensions	Ø 150mm (G)	27mm (H)

3.5W LED WASHER - HORIZONTAL

Product Code			LHT0251
LED Colour			4000K
Luminous Flux (approx)			180 lm
IP Rating			IP54
Dimensions	230mm (l)	80mm (J)	27mm(K)

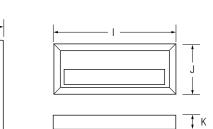












BOLLARDS

ESYLUX•

QUALITY SOLUTIONS FOR ACCESSWAYS AND PATHS







ALVA

- High grade construction protects against sea air
 Suitable for path, forecourt, driveway or green area lighting
 Powder-coated cast alloy


7W CLEAR

7W CLEAR			
		Anthracite Standard Switching	EL1082113
	3K	Anthracite PIR DALI Switching	EL10821172
	Anthracite DALI Switching		EL1082125
Product Code		Anthracite Standard Switching	EL1082115
4		Anthracite PIR DALI Switching	EL1082119
		Anthracite DALI Switching	EL1082126
		White Standard Switching	EL1082114
LED Colour and		3000K	530 In
Luminous Flux		4000K	560 lr
IP Rating			IP6
Rated Life		L708	310 = 105,000 hr
Dimensions		700mm (A)	Ø 100mm (B

/W WILKY			
Product Code	3K	Anthracite Standard Switching	EL10821059
	4K	Anthracite Standard Switching	EL1082107
LED Colour and		3000K	400 In
Luminous Flux		4000K	460 In
IP Rating			IP6
Rated Life		L70B	10 = 105,000 hr
Dimensions		700mm (A)	Ø 100mm (B

Also available in larger 16 watt models for commercial and public spaces





SENSORS

PERFECT PARTNERS FOR SECURITY AND SAFETY



DEFENSOR











MD-W

RC 230i

SMART SENSE


COMPACT MINI













- Time dependent operating modes
- Run-on time on direction of movement
- Intelligent protection against vandalism and sabotage Zero cross switching to protect relays
- UV-stabilised polycarbonate

230° (2 x 115°)

Anthracite	EM10025389		
White	EM10025372		
Horizontal	230° (2 x 115°)		
Diagonal	Ø 40m		
Head-on	Ø 10m		
	1 - 240 mins		
Resistive	2300W		
LED	600W		
	IP55		
	White Horizontal Diagonal Head-on Resistive		

Anthracite	EM10025402
White	EM10025396
Horizontal	280° (3 x 95°)
Diagonal	Ø 40m
Head-on	Ø 10m
	1 - 240 mins
Resistive	2300W
LED	600W
	IP55
	White Horizontal Diagonal Head-on Resistive







ESYLUX•

DEFENSOR TWILIGHT SWITCH

- Reliable and discreet safety
- Ambient lighting dependent switching
- Zero cross switching
- Time dependent operating modes

2300W

Product Code	Timer	ED10025464
riouuci coue	No Timer	ED10025471
Ambient Light Detection		2 - 500 Lux
Ambient Temperature		-25°C - 50°C
Impact Resistance		IK07
IP Rating		IP55



MD-W 200°

- Blends in harmoniously with design of outer facades
- Optimised for controlling LED lights in outdoor areas
- Individual fields of detection for two zones
- UV-stabilised polycarbonate

MOTION DETECTION - 200°

Black	EM10041020		
White	EM10041006		
	200° (2 x 100°)		
Diagonal	Ø 20m		
Head-on	Ø 10m		
	15 sec - 16 min		
Resistive	2300W		
LED	600W		
	IP55		
	White Diagonal Head-on Resistive		



COMPACT MINI

- Practically invisible due to trimless compact size
- No remote electronics required
- Instant operation with factory settings
- UV-stabilised polycarbonate

MOTION DETECTION - 360°

Range	Switching	Max. Switching	Cut-out Size	IP Rating	Product Code
6m	ON/OFF	170W LED	Ø 20mm	IP65	EP10425851
8m	ON/OFF	600W LED	Ø 25mm	IP55	EP10426001
12m	ON/OFF	600W LED	Ø 25mm	IP55	EP10426018

PRESENCE DETECTION - 360°

		Max.	Cut-out	IP	Product
Range	Switching	Switching	Size	Rating	Code
6m	ON/OFF	170W LED	Ø 20mm	IP65	EP10425868
8m	ON/OFF	600W LED	Ø 25mm	IP55	EP10426025
OIII	Slave		Ø 25mm	IP55	EP10426063
12m	ON/OFF	600W LED	Ø 25mm	IP55	EP10426032

Also available for 12-36V AC/DC, DALI, DALI-2 and KNX



RC 230i

- Wall or ceiling mounting
- High level of safety with 360° creep alert
- Zero-crossing switching to protect relays with high inrush
- UV-stabilised polycarbonate

230° (2 x 115°)

Product Code	Black	EM10015519
riouuci Goue	White	EM10015311
Detection (adjustable)		230° (2 x 115°)
Danga	Diagonal	Ø 40m
Range	Head-on	Ø 16m
Max. Switching	Resistive	2300W
Max. Switching	LED	600W
IP Rating		IP54

Also available for 12-36V AC/DC and KNX





SPOTLIGHTS & FLOODLIGHTS

INTELLIGENT LIGHTING FOR SECURITY AND SAFETY



SENSOR LED MAX

ECOSPOT SELECT

LED ECOSPOT

TRINITY LED









ROBO LED

CHAMELEON

REFLECT LED

FLOOD LED









TRINITY 180°

- Suits environments up to IP55
- Scrolling LED as prowler deterrent
- High 3kW switching capacity

TRINITY 180°

Black	LHT0238
White	LHT0239
	180° Forward
	10m
	5 sec - 15 min
Resistive	3000W
LED	110W
	IP55
	White Resistive



SMART SENSE 180°

- Zero cross switching to suppress in-rush current
- 400W LED switching
- Manual override capable
- UV-stabilised polycarbonate


SMART SENSE 180°

Product Code	Black	LHT0119
Product Gode	White	LHT0120
Detection		180° Forward
Range		12m
Time On Adjustable		5 sec - 15 min
May Cwitching	Resistive	2000W
Max. Switching	LED	400W
IP Rating		IP55









ECOSPOT SELECT

- Select LED colour to suitInnovative reflector restricts backlight spill
- Designed for coastal conditionsUV-stabilised polycarbonate

ECOSPOT SELECT LED PIR

Product Code	2 x 10W PIR	Black	LHT1054	
Frounct Gode		White	LHT1055	
Detection			150°	
Range			10m	
Time On Adjustable	е	10 sec - 4 min		
		3000K	1800 lm	
LED Colour & Lumi	inous Flux	4000K	2000 lm	
		5000K 2000		
Pan/Tilt			Yes	
IP Rating			IP54	

Also available without sensor in twin or single models as below

ECOSPOT SELECT

Product Code	2 x 10W Black White		LHT1056
			LHT1057
	1 v 10W	1 x 10W Black	
	I X IUW	White	LHT1059





SENSOR LED & SENSOR LED MAX

- Compact construction for discrete use
 Wall or ceiling mount
- High weatherproof rating UV-stabilised polycarbonate

SENSUR LED			
	2 x 4W PIR	Black	LHT1081
Product Code		White	LHT1082
Floudet Gode	2 x 8W PIR	Black	LHT0269
	2 X OW PIN	White	LHT0270
Detection			140° Forward
Range			8m
Time On Adjustable		2 x 4W	30 sec - 6 min
		2 x 8W	2 sec - 6 min
LED Colour			3000K
Luminous Flux		2 x 4W	2 x 275 lm
Luillilous i lux		2 x 8W	2 x 750 lm
Beam Angle			95°
IP Rating			IP55



LED ECOSPOT

- Wall or ceiling mount
 Extra wide beam optics
 Cast alloy, UV-stabilised polycarbonate

LED ECOSPOT PIR

Product Code	2 x 8W PIR	Black	LHT0244
Toute Gode		White	LHT0250
Detection			180°
Range			12m
Time On Adjustable			10 sec - 4 min
ED Colour			3500K
Luminous Flux			2 x 720 lm
Beam Angle			105° - 110°
Pan/Tilt			Yes
P Rating			IP44

Also available without sensor in twin or single models as below

LED ECOSPOT

Product Code	2 x 8W	Black	
	2 x 000	White	LHT0249
	1 x 8W	Black	LHT0246
	I A OW	White	LHT0247







TRINITY LED

- Scrolling LED as intruder deterrent
- Auto sensor, manual and timer modes
- Wide beam high output twin 12W LED
- Cast alloy, UV-stabilised polycarbonate

TRINITY LED

Product Code		LHT0332
Detection	3m	180°
Detection	12m	80°
Range		up to 12m
Auto Time On Adjustable		5 sec - 7 min
LED Colour		5000K
Luminous Flux		2 x 800 lm
Beam Angle		105° - 110°
IP Rating		IP44



ROBO LED

- Motorised light follows movement in the detection zone
 PIR sensor for system efficiency
- Cover much larger areas with less fittings
 Cast alloy, UV-stabilised polycarbonate

18W

Product Code	LHT1083
Detection	150° Forward
Range	10m
Time On (fixed)	3 min
LED Colour	4000K
Luminous Flux	1100 lm
Motorised Head Pan	<u>+</u> 90°
IP Rating	IP44





REFLECT LED

- Rear projection technology
 Switchable PIR detect or dusk/dawn operation
 Extruded alloy, UV-stabilised polycarbonate

REFLECT LED

REFLECT LED			
	12W	Black	LHT0271
	1244	White	LHT0272
	12W PIR	Black	LHT0277
	20W	Black	LHT0273
Draduat Cada	2000	White	LHT0274
Product Code	20W PIR	White	LHT0280
	26W	Black	LHT0275
	20 VV	White	LHT0276
	26W PIR	White	LHT0282
Detection		12	20° Forward
Range			10m
Time On Adjustable		5 s	ec - 10 min
LED Colour			5700K
Luminous Flux &	12W	500 lm	105°
	20W	1000 lm	110°
Beam Spread	26W	1500 lm	110°
Dusk Control		2-2000 Lu	x Adjustmen
ID Dating		PIR	IP54
IP Rating		Non-PIR	IP55
Alaa ayailahla withayt aa	noor in ainala or tu	in modolo	

Also available without sensor in single or twin models



FLOOD LED

- Best choice for commercial and industrial applicationsOptimised thermal fins for heat dissipation
- Long life components
- Cast alloy, tempered glass

FLOOD LED

LUUD LLD	
Product Code	LHT0214
.ED Colour	5700K
uminous Flux	2396 lm
Beam Spread	110°
Rated Life	L70 (12K) >56,000 hrs
Cable (fitted)	1800mm
P Rating	IP65



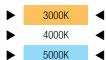




- Select LED colour temperature to suit application
 8 step dimming with remote controller (included)
 Grouping capable for synchronised operation
 Powder-coated cast alloy, tempered glass

2011			
Product Code	Black	LHT1096	
	White	LHT1097	
LED Colour		3000K / 4000K / 5000K	
Luminous Flux (adjustable)		130-1500 lm	
Cable (fitted)		900 mm	
IP Rating		IP65	












10-100%









Simx Lighting
PO Box 14347, Panmure, Auckland NZ
e: lighting@simx.co.nz | w: www.simx.co.nz | p: +64 9 259 1660